Alumni Analysis

There are 25 alumni represented

Active Selections

Institution Canada College, College of San Mateo, Skyline College

Program of Study Real Estate (52.15)

Degree Level All

Year of Graduation 2015-2021

70%

Percent reporting employment within a year of graduation.

Source: Burning Glass Analysis of Social Profiles

76%

Percent employed in their field of study within a year of graduation

Source: Burning Glass Analysis of Social Profiles

68%

Percent currently working in field of study

Source: Burning Glass Analysis of Social Profiles

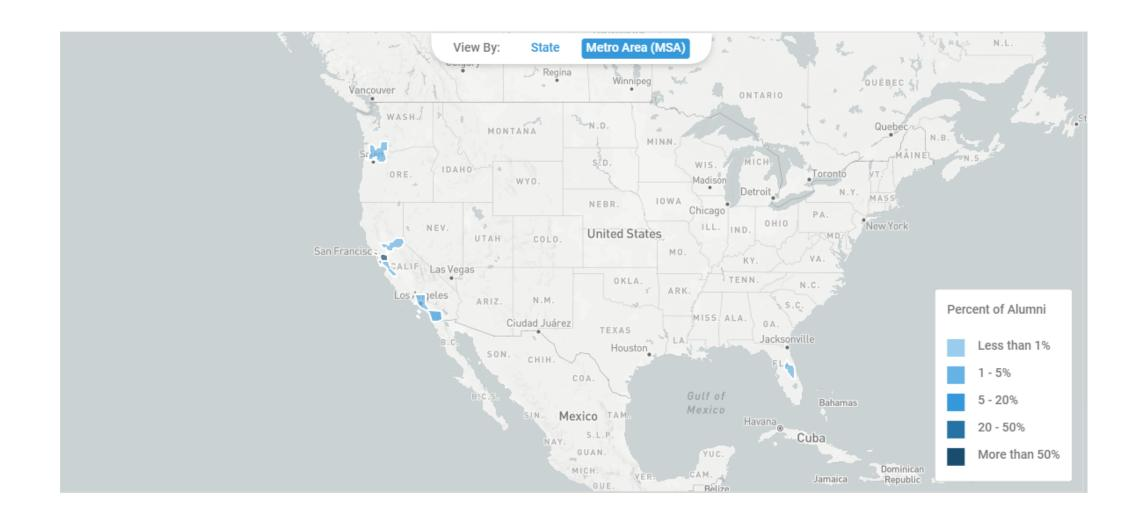
Top Current Occupations

Currently displaying: Burning Glass, Occupation

Alumni Current Occupation	Percent Of Alumni Working In Occupation
Real Estate Agent / Broker	27.3%
Office / Administrative Assistant	9.1%
Business Development / Sales Manager	4.5%
Social / Human Services Manager	4.5%
Human Resources / Labor Relations Specialist	4.5%
General Manager	4.5%
Social / Human Service Assistant	4.5%
Accountant	4.5%
Buyer / Purchasing Agent F	4.5%
Manufacturing Machine Operator	4.5%

= occupation is within alumni's field of study

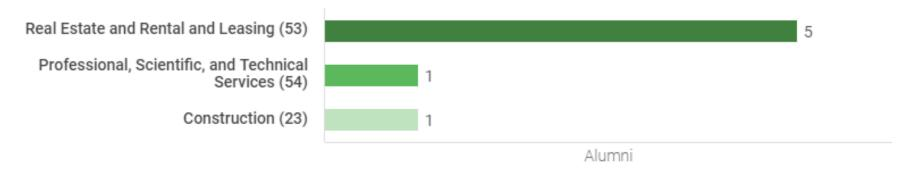
Current Place of Residence



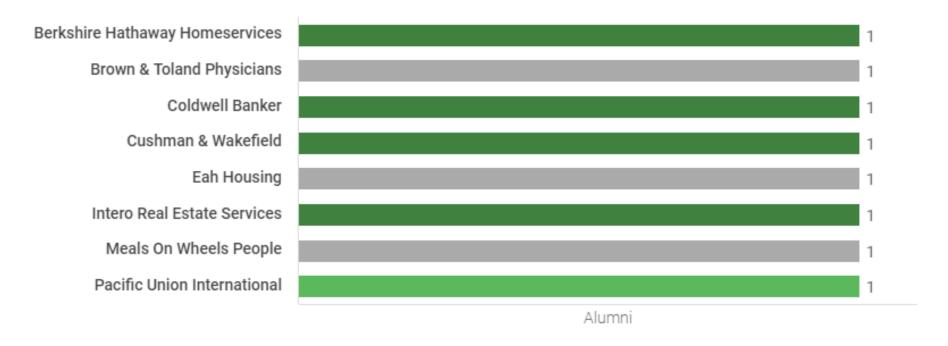


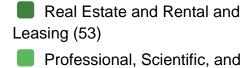
Top Industries

Currently displaying: 2-digit NAICS



Top Employers



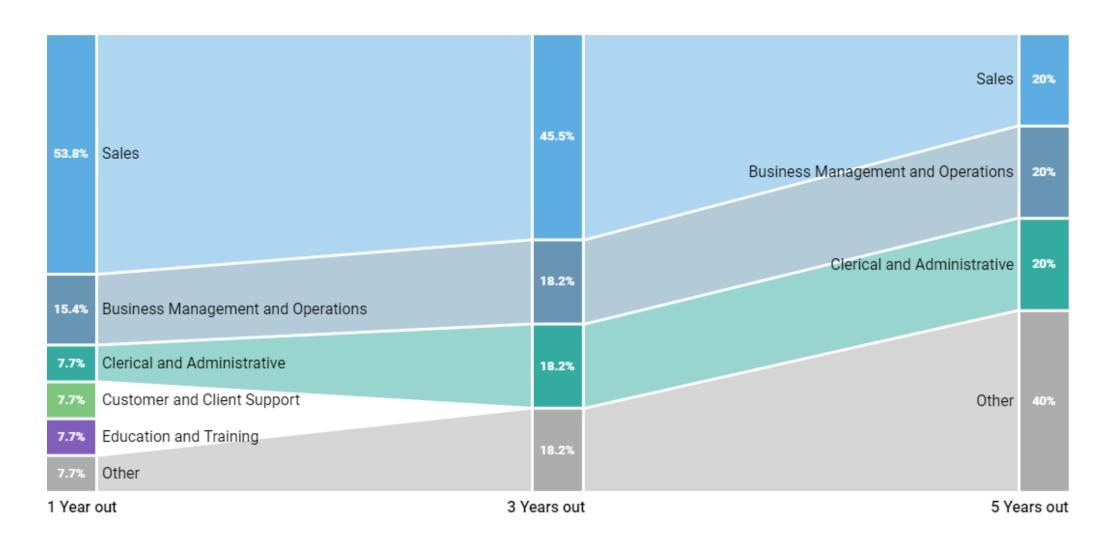


- Technical Services (54)
- Construction (23)
- Others

Career Outcomes - Overview

Currently displaying: Burning Glass

This chart shows the occupation families that alumni were employed in at 1, 3, and 5 years after graduation.



Further Education

Out of 25 alumni tracked, 12% pursued further education. These charts allow you to view the degree levels and programs pursued as well as which institutions alumni attended.

Degree Level



Program of Study

2 (66.7%)
Communication, Journalism, and Related Programs (09)

Institution

Institution	Number of Alumni
Foothill College	1 (33.3%)
College of San Mateo	1 (33.3%)

Alumni Analysis

There are 21 alumni represented

Active Selections

Institution College of San Mateo
Program of Study Real Estate (52.15)

Degree Level All

Year of Graduation 2015-2021

63%

Percent reporting employment within a year of graduation.

Source: Burning Glass Analysis of Social Profiles

67%

Percent employed in their field of study within a year of graduation

Source: Burning Glass Analysis of Social Profiles

71%

Percent currently working in field of study

Source: Burning Glass Analysis of Social Profiles

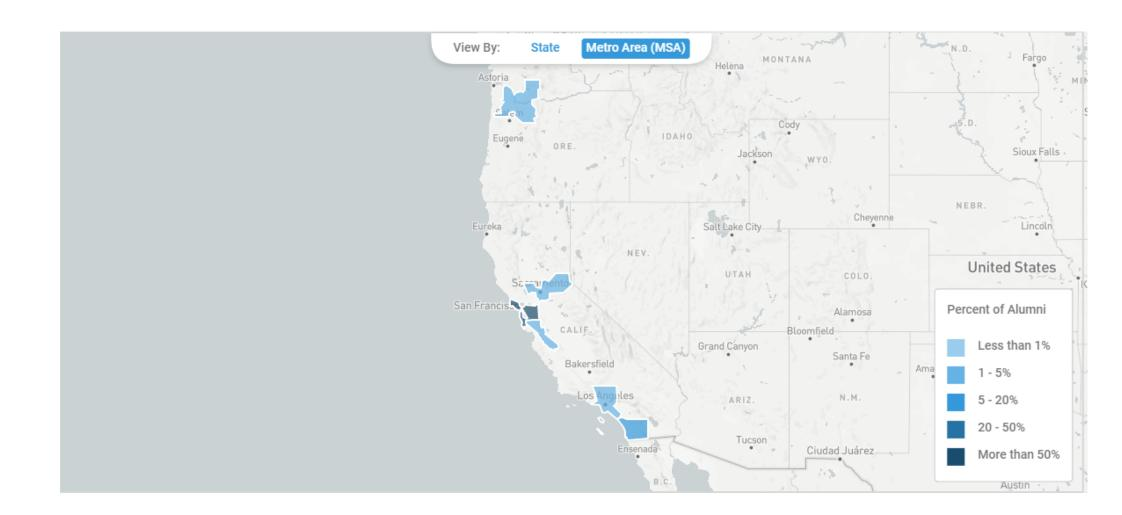
Top Current Occupations

Currently displaying: Burning Glass, Occupation

Alumni Current Occupation	Percent Of Alumni Working In Occupation
Real Estate Agent / Broker	26.3%
Office / Administrative Assistant	10.5%
Social / Human Services Manager	5.3%
Business Development / Sales Manager	5.3%
General Manager	5.3%
Social / Human Service Assistant	5.3%
Accountant	5.3%
Buyer / Purchasing Agent	5.3%
Manufacturing Machine Operator	5.3%
Owner/Founder/Partner	5.3%

= occupation is within alumni's field of study

Current Place of Residence



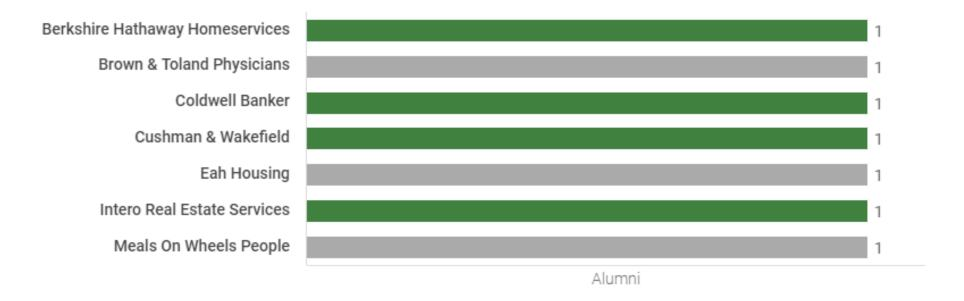


Top Industries

Currently displaying: 2-digit NAICS



Top Employers



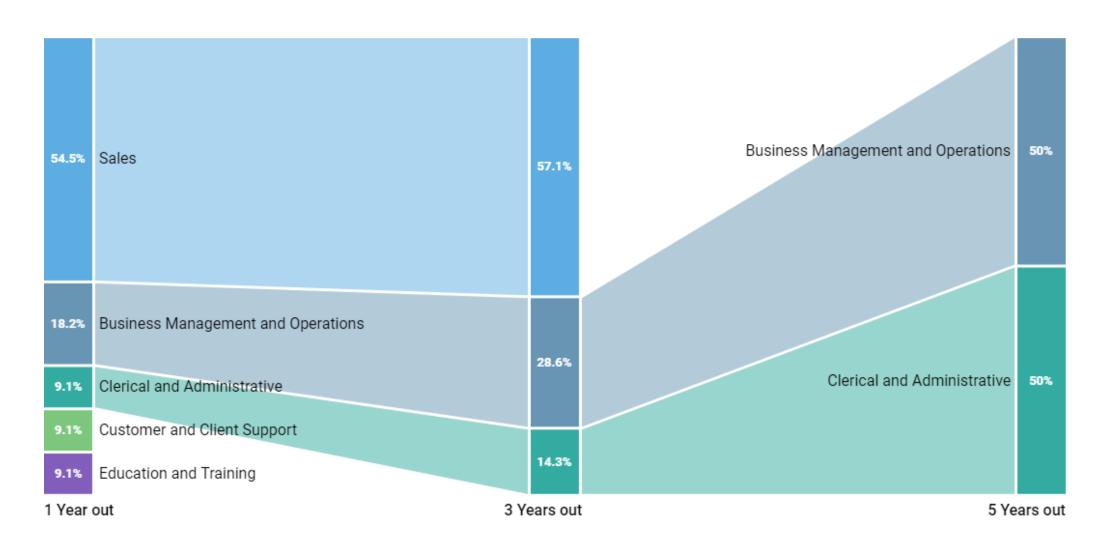
Real Estate and Rental and Leasing (53)

Others

Career Outcomes - Overview

Currently displaying: Burning Glass

This chart shows the occupation families that alumni were employed in at 1, 3, and 5 years after graduation.



Degree Level

No data available for this report with your selected filters.

Program of Study

No data available for this report with your selected filters.

Institution

