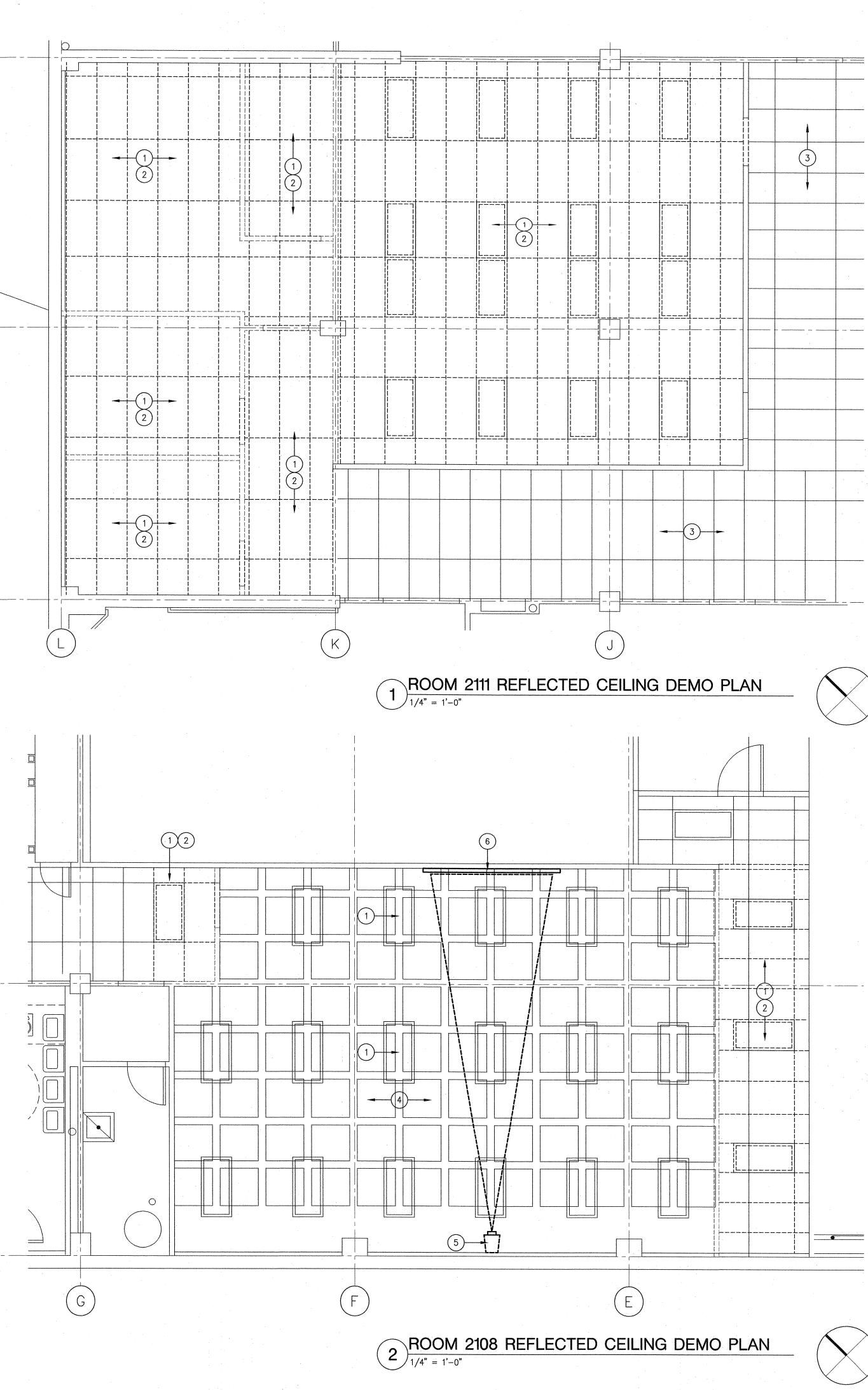
is o			
are intended for the sole benefit of Ts s written, consent of Steinberg Archite			4
cifications are intended			
These Plans and/or Spe uced in any form without			
:s Ali Rights Reserved -			
Copyright 2005 Steinberg Architect			5
Copyright			· · · · · · · · · · · · · · · · · · ·
			(6)
			6
AD_Files\p1\A401.dwg			
P: _2006\06-044 Skyline College Bidg 2 Swing Space\PCAD_Files\pl\A401.dwg			
o6\06-044 Skyline College J Monday March 12, 2007 4			
P:\20 Plottes			



SKYLINE COLLEGE

TCOM CLASSROOM ALTERATION BUILDING 2

JSED ARO

GENERAL NOTES

- A. CONTRACTOR SHALL FIELD VERIFY ALL EXISTING CONDITIONS. NOTIFY ARCHITECT IMMEDIATELY OF ANY DISCREPANCIES PRIOR TO CONSTRUCTION.
- B. SEE MECH. DWGS. FOR EXTENT OF MECH. WORK.

- C. SEE ELECT. DWGS. FOR EXTENT OF ELECT. WORK.
- D. SEAL ALL PIPE / DUCT PENETRATIONS THROUGH WALLS.



owner SAN MATEO COUNTY

architect STEINBERG ARCHITECTS 60 Pierce Avenue San Jose CA 95110

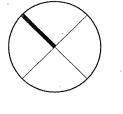
KEYNOTES


····· ···· ···· ···· ···· ····

- 1. REMOVE ENTIRE (E) 2X4 SUSPENDED ACOUSTICAL TILE CEILING, INCLUDING TILES, GRID, LIGHT FIXTURES, HVAC DIFUSERS.
- 2. SALVAGE ALL SUSPENDED LIGHT FIXTURES TO OWNER.

ACOUSTICAL PANELS TO REMAIN.

- 3. (E) 2X4 SUSPENDED ACOUSTICAL TILE CEILING, INCLUDING TILES, GRID, LIGHT FIXTURES, HVAC DIFUSERS, EXIT LIGHTS, TO REMAIN.
- 4. (E) EXPOSED CONC. "WAFFLE SLAB", INCLUDING LIGHT FIXTURES AND
- 5. REMOVE (E) PROJECTOR AND REINSTALL PER NEW LAYOUT, SEE SHEET
- 6. REMOVE (E) SCREEN, SPEAKERS AND REINSTALL PER NEW LAYOUT, SEE SHEET ----.





STEINBERGARCHITECTS

project no: 06044 date: 02-02-07 drawn by: JC checked by: RS scale: 1/4"=1'-0" 0 4' 8'

REFLECTED CEILING DEMOLITION PLANS

A4.01