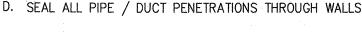


B. SEE MECH. DWGS. FOR EXTENT OF MECH. WORK.

- C. SEE ELECT. DWGS. FOR EXTENT OF ELECT. WORK.
- D. SEAL ALL PIPE / DUCT PENETRATIONS THROUGH WALLS.






architect

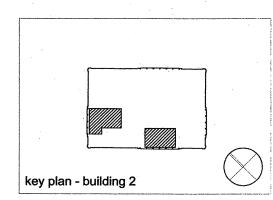
STEINBERG ARCHITECTS

KEYNOTES

- 1. (E) CONC. WAFFLE GRID
- 2. GYP. BOARD WALL WITH PAINT, SEE FINISH SCHEDULE.
- 3. MDF
- 4. IDF
- 5. 4'X8' FIRE RETARDANT TREATED PLYWOOD. PROVIDE BACKING BEHIND, SEE DETAIL 15/A5.02 FOR NAILING DIAGRAM.
- 6. 12"W X 19"L RACK, TYP.
- 7. FLIP-UP SHELF, SEE DETAIL 6/A5.03
- 8. ELECTRICAL SUB PANEL
- 9. PLUG MOLD W/ POWER AND DATA
- 10. CASEWORK, SEE CASEWORK SCHEDULE A5.03
- 11. METAL STANDARD & BRACKETS WITH THREE ADJUSTIBLE SHELVES, SEE DETAIL 1B/A5.01.
- 12. MEDIA CABINET FURNITURE BY OWNER.
- 13. WALL MOUNTED 12' SLIDING MARKER BOARD, SEE DETAIL 7/A5.01.
- 14. PROJECTOR SCREEN, SEE DETAIL 14/A5.02.
- 15. EXIT SIGN, S.E.D.
- 16. NOT USED
- 17. FIRE EXTINGUISER
- 18. DOOR TYP., SEE DOOR SCHEDULE
- 19. WALL BASE, SEE FINISH SCHED. A2.02
- 20. PUNCH DOWN BLOCK
- 21. TOP MOUNTED 12' MARKER BOARD, SEE DETAIL 4/A5.01.
- 22. SURFACE MOUNTED FIRE EXTINGUISHER WITH WALL CABINET. PROVIDE BACKING BEHIND

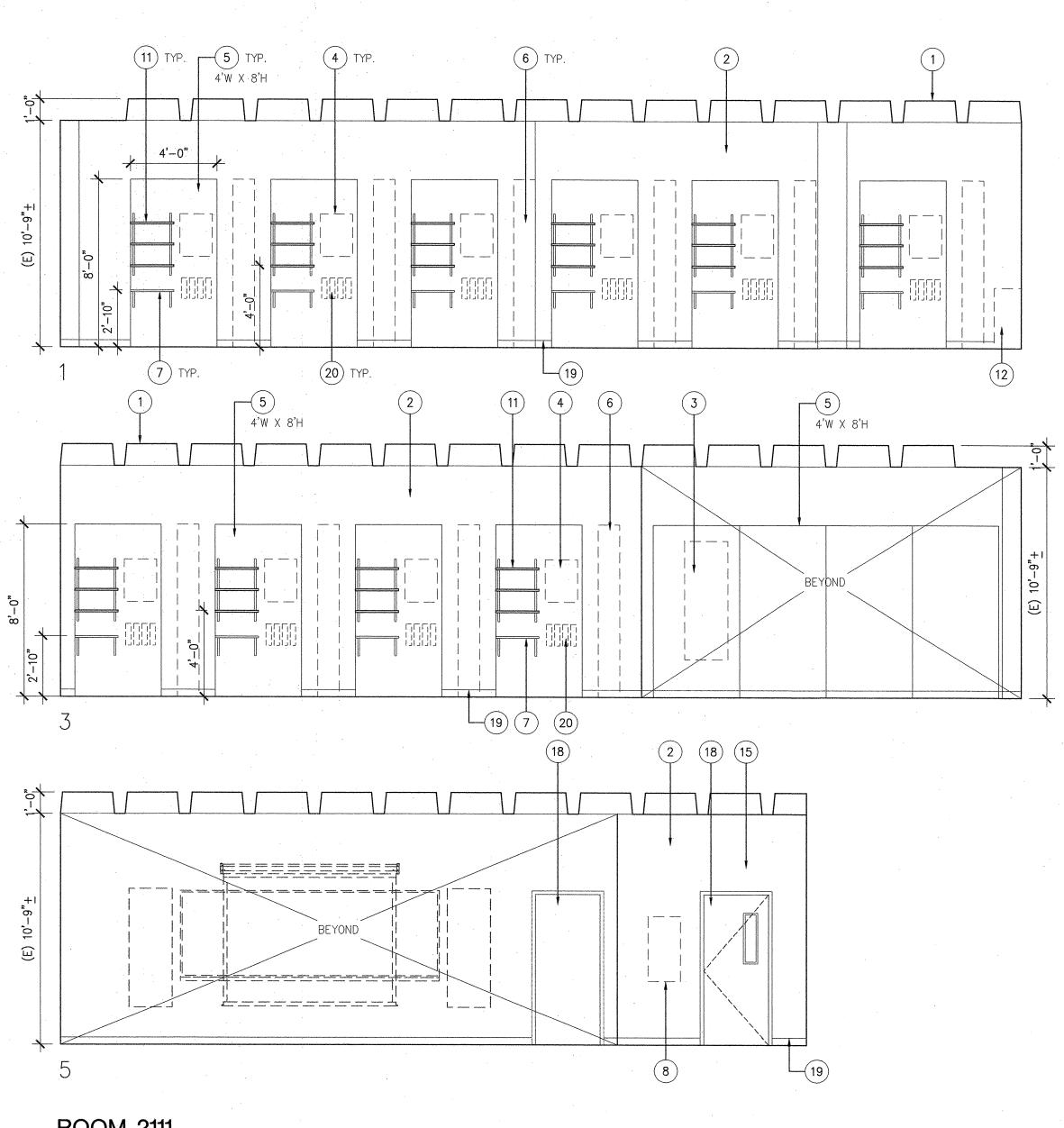


	90.1 1.07	DON DITORT	1 DATOROGILLOR	
	······································			
		and the second s		
······································		<u> </u>		
<u> </u>				
			•	
ev.	date		issue	

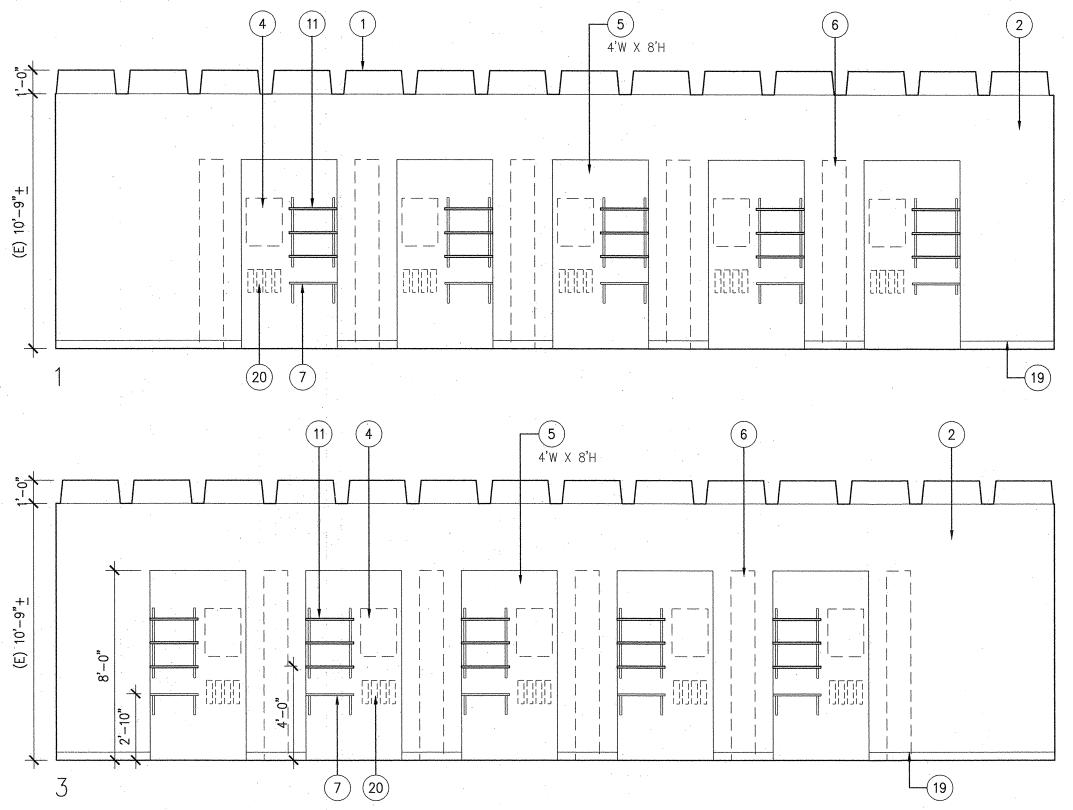


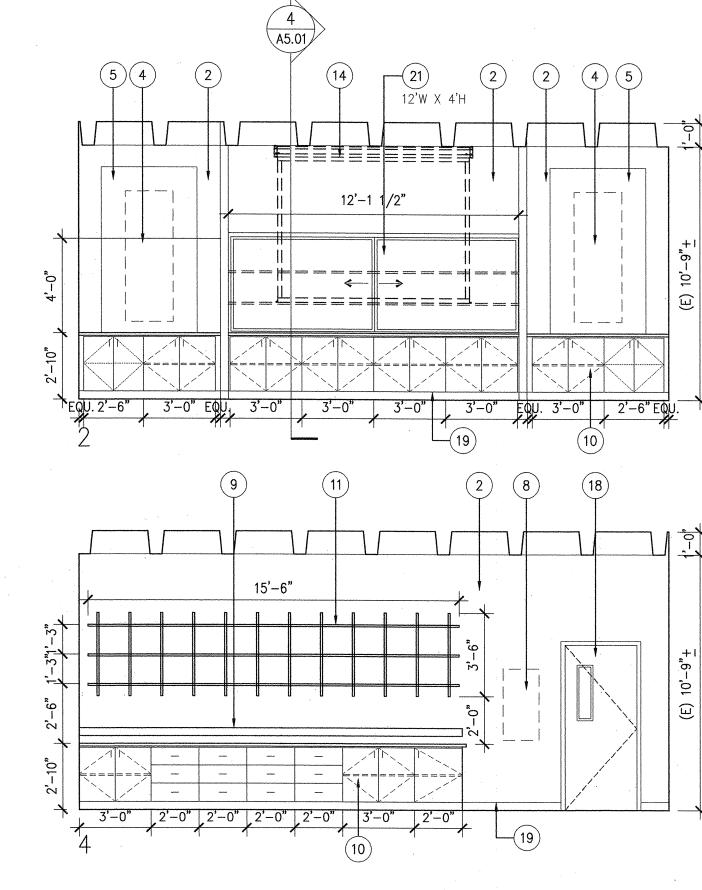
project no:	06044	date:	02-	-02-	-07
drawn by:	JC	checked by:	***************************************		RS
scale:	1/4"=1'-0"	0	4'		8

A3.01



ROOM 2111



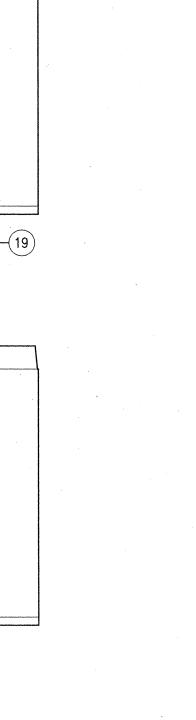


13) 12'W X 4'H

4'W X 8'H

(14)

(18)



ROOM 2108