Alumni Analysis

There are 193 alumni represented

Active Selections

Institution Program of Study Degree Level Year of Graduation Canada College,College of San Mateo,Skyline College Computer Science (11.07) All 2015-2021



Percent reporting employment within a year of graduation.

Source: Burning Glass Analysis of Social Profiles

27%

Percent employed in their field of study within a year of graduation ()

Source: Burning Glass Analysis of Social Profiles



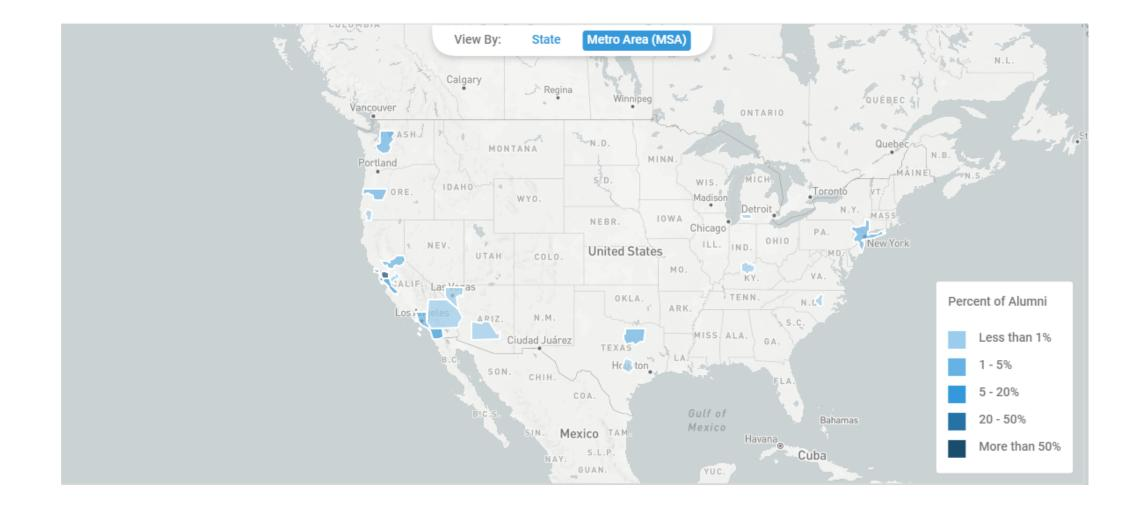
Percent currently working in field of study

Source: Burning Glass Analysis of Social Profiles

Top Current Occupations

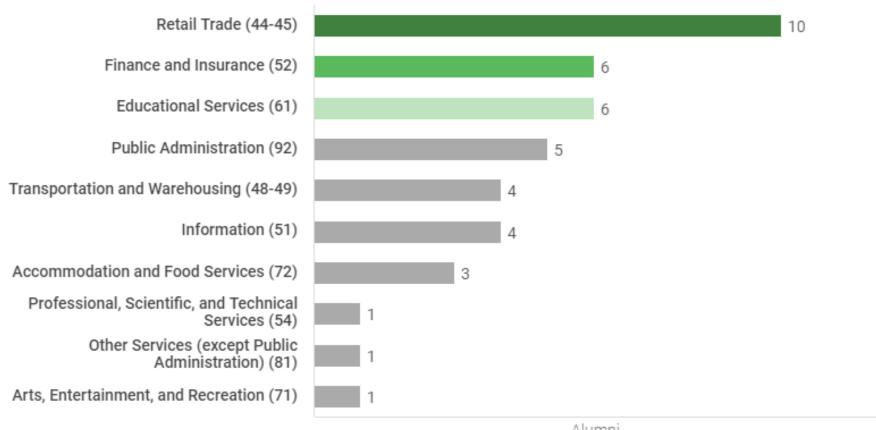
	Currently displaying: Burning Glass, Occupation
Alumni Current Occupation	Percent Of Alumni Working In Occupation
Software Developer / Engineer 📁	18.8%
Web Developer 🎮	3.5%
Owner/Founder/Partner	3.5%
Computer Support Specialist 📁	2.1%
Intern/Trainee/Co-op	2.1%
Computer Systems Engineer / Architect 🏴	1.4%
Social / Human Services Manager	1.4%
Researcher / Research Associate	1.4%
Cashier	1.4%
Personal Banker / Banking Sales Staff	1.4%

= occupation is within alumni's field of study



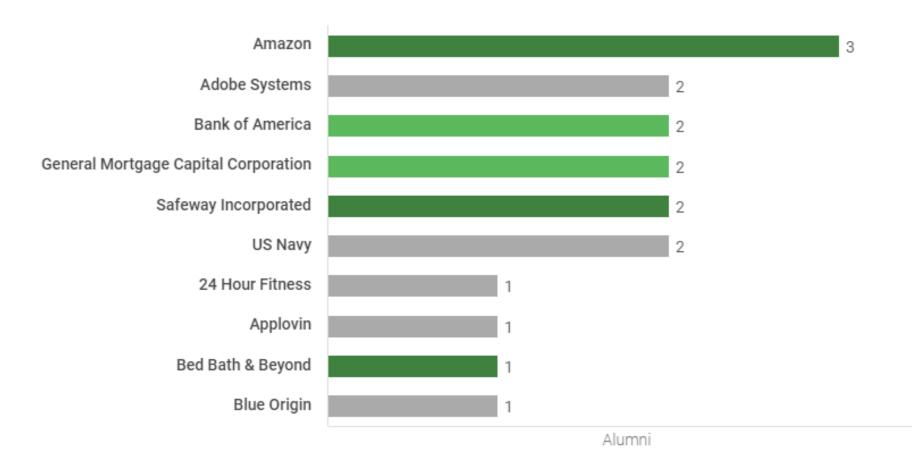
84% In-State 9% Out-of-State (US) 4% International

Currently displaying: 2-digit NAICS



Alumni

Top Employers





Currently displaying: Burning Glass

This chart shows the occupation families that alumni were employed in at 1, 3, and 5 years after graduation.

29.4% 9.8%	Information Technology Finance	45.7%	Information Technology	38.9%
7.8%	Hospitality, Food, and Tourism		Finance	7.4%
7.8%	Sales	7.1%	Hospitality, Food, and Tourism	3.7%
		4.3%	Sales	7.4%
5.9%	Business Management and Operations	10%	Business Management and Operations	13%
		7.1%		
39.2%	Other	25.7%	Other	29.6%
1 Year	out 31	/ears ou	t 5 Ye	ars out

Out of 193 alumni tracked, 49% pursued further education. These charts allow you to view the degree levels and programs pursued as well as which institutions alumni attended.

Degree Level



Program of Study

64 (67.4%) Computer and Information Sciences and Support Services (11)	13 (13.7%) Engineering (14)	6 (6.3%) Other

Institution

Institution	Number of Alumni
San Francisco State University	14 (14.7%)
University of California-San Diego	12 (12.6%)
San Jose State University	9 (9.5%)
University of California-Santa Cruz	8 (8.4%)
University of California-Davis	5 (5.3%)
University of California-Berkeley	4 (4.2%)
University of California-Irvine	4 (4.2%)
California State University-East Bay	3 (3.2%)
University of San Francisco	3 (3.2%)
Skyline College	2 (2.1%)

Alumni Analysis

There are 114 alumni represented

Active Selections

Institution Program of Study Degree Level Year of Graduation College of San Mateo Computer Science (11.07) All 2015-2021



Percent reporting employment within a year of graduation.

Source: Burning Glass Analysis of Social Profiles

27%

Percent employed in their field of study within a year of graduation ()

Source: Burning Glass Analysis of Social Profiles

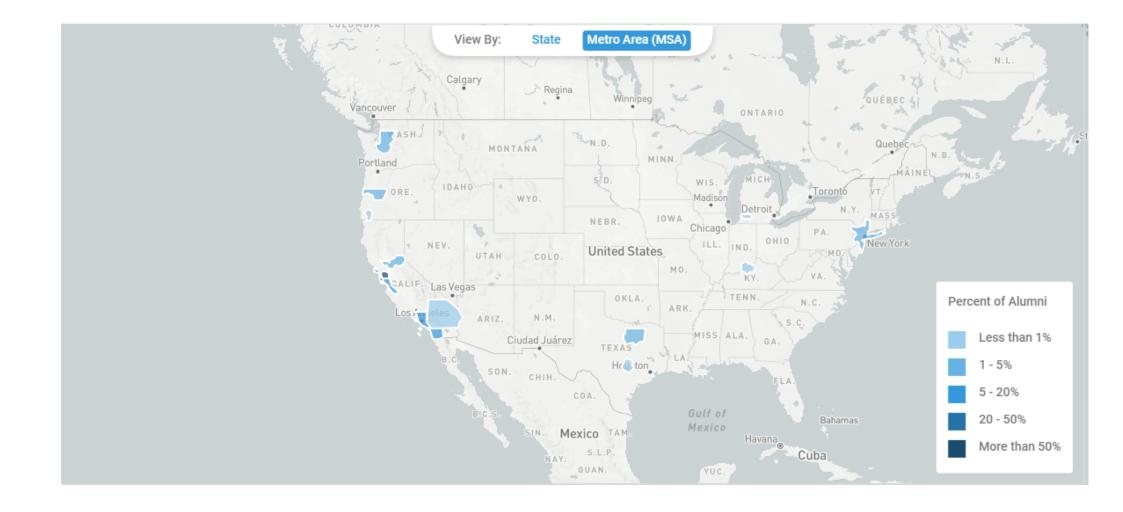
30%

Percent currently working in field of study

Source: Burning Glass Analysis of Social Profiles

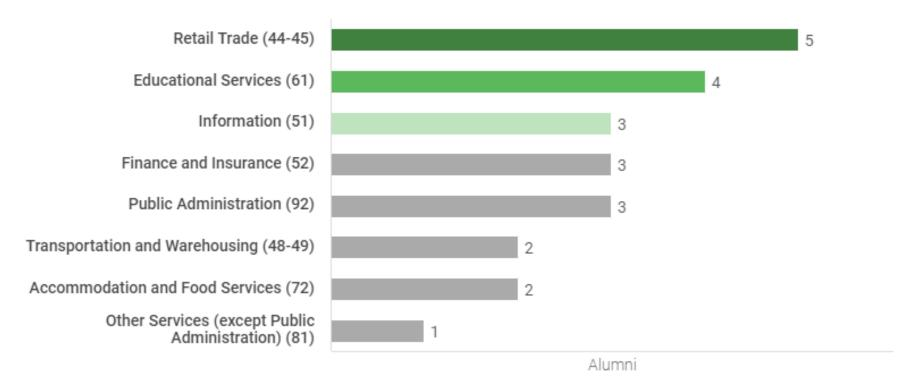
Top Current Occupations

	Currently displaying: Burning Glass, Occupation
Alumni Current Occupation	Percent Of Alumni Working In Occupation
Software Developer / Engineer 🎮	13.6%
Owner/Founder/Partner	4.9%
Intern/Trainee/Co-op	3.7%
Web Developer 🎮	3.7%
Social / Human Services Manager	2.5%
Researcher / Research Associate	2.5%
Personal Banker / Banking Sales Staff	2.5%
Waiter / Waitress	1.2%
Engineering Manager	1.2%
Computer Systems Engineer / Architect 🎮	1.2%

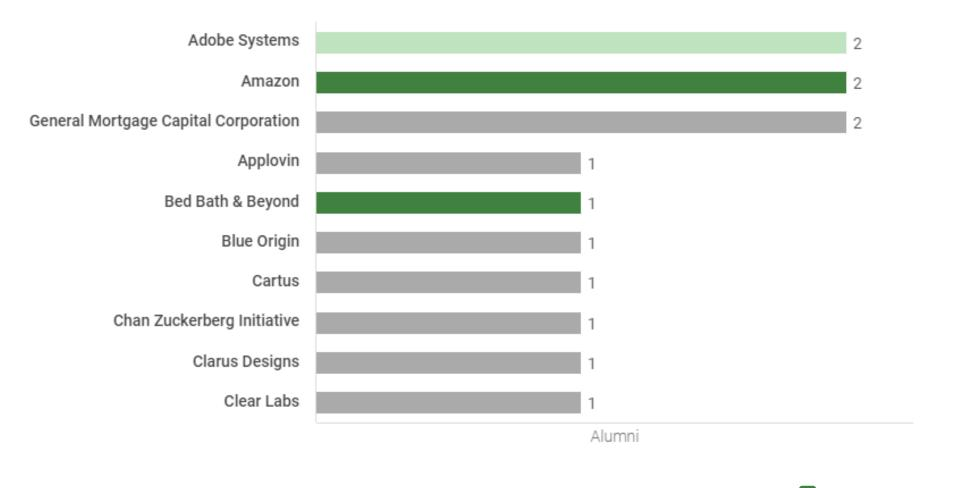


81% In-State 12% Out-of-State (US) 4% International

Currently displaying: 2-digit NAICS



Top Employers



Retail Trade (44-45) Educational Services (61) Information (51)

Others

Currently displaying: Burning Glass

This chart shows the occupation families that alumni were employed in at 1, 3, and 5 years after graduation.

30.8%	Information Technology	44.7%	Information Technology	35.7%
7.7%	Business Management and Operations			
7.7%	Finance	_	Business Management and Operations	10.7%
7.7%	Hospitality, Food, and Tourism	2.6%	Finance	
7.7%	Hospitality, Food, and Fourish	7.9%	Finance	10.7%
7.7%	Marketing and Public Relations	5.3%	Hospitality, Food, and Tourism	3.6%
38.5%	Other	2.6% 36.8%	Other	39.3%
1 Year	out 3	Years ou	t 5 Ye	ars out

Out of 114 alumni tracked, 54% pursued further education. These charts allow you to view the degree levels and programs pursued as well as which institutions alumni attended.

Degree Level



Program of Study

40 (65.6%) Computer and Information Sciences and Support Services (11)	8 (13.1%) Engineering (14)		

Institution

Institution	Number of Alumni
University of California-San Diego	9 (14.8%)
San Francisco State University	8 (13.1%)
University of California-Santa Cruz	6 (9.8%)
San Jose State University	5 (8.2%)
University of California-Irvine	4 (6.6%)
University of California-Berkeley	3 (4.9%)
University of California-Davis	2 (3.3%)
Skyline College	2 (3.3%)
University of Oregon	2 (3.3%)
Arizona State University-Tempe	1 (1.6%)

Alumni Analysis

There are 40 alumni represented

Active Selections

Institution Program of Study Degree Level Year of Graduation Skyline College Computer Science (11.07) All 2015-2021



Percent reporting employment within a year of graduation.

Source: Burning Glass Analysis of Social Profiles

28%

Percent employed in their field of study within a year of graduation ①

Source: Burning Glass Analysis of Social Profiles

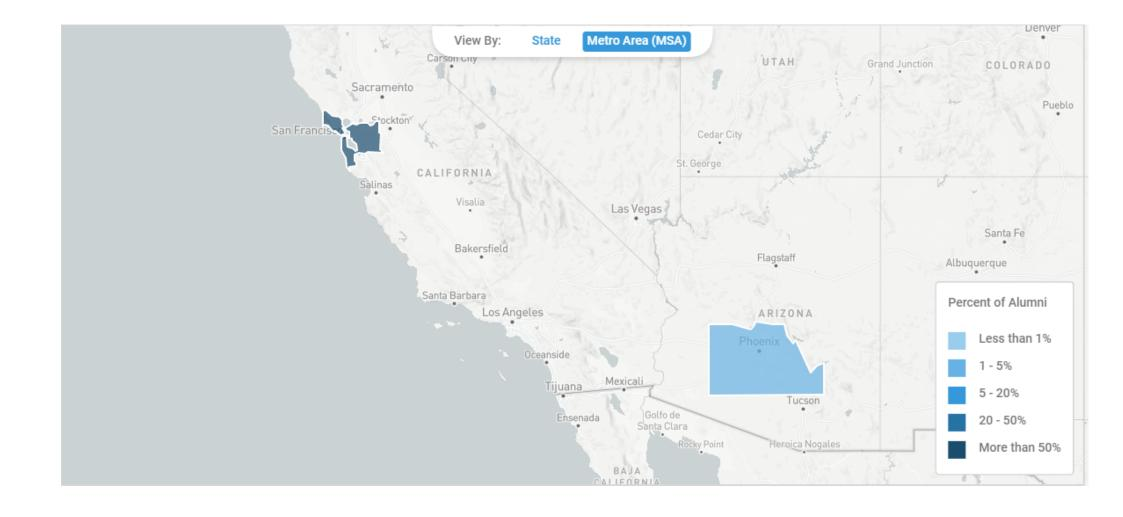


Percent currently working in field of study

Source: Burning Glass Analysis of Social Profiles

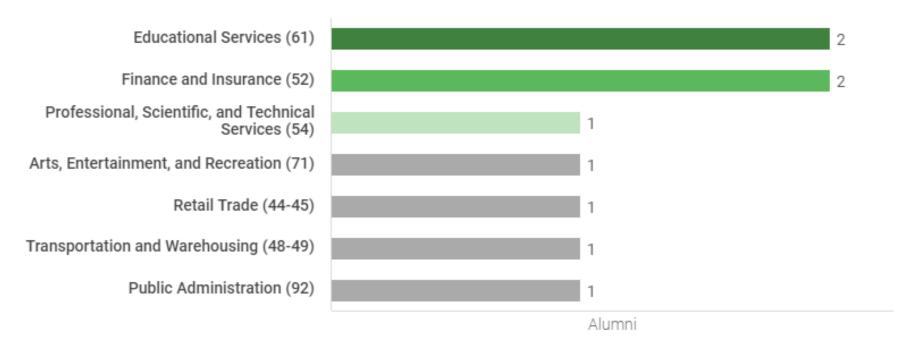
Top Current Occupations

	Currently displaying: Burning Glass, Occupation
Alumni Current Occupation	Percent Of Alumni Working In Occupation
Software Developer / Engineer 🎮	27.6%
Computer Support Specialist 📁	3.4%
Business Development / Sales Manager	3.4%
Sales Engineer	3.4%
Special Education Teacher	3.4%
Web Developer 🎮	3.4%
Business / Management Analyst 🎮	3.4%
Teller	3.4%
Fire Inspector / Investigator 🍋	3.4%
Light Truck Delivery Driver	3.4%

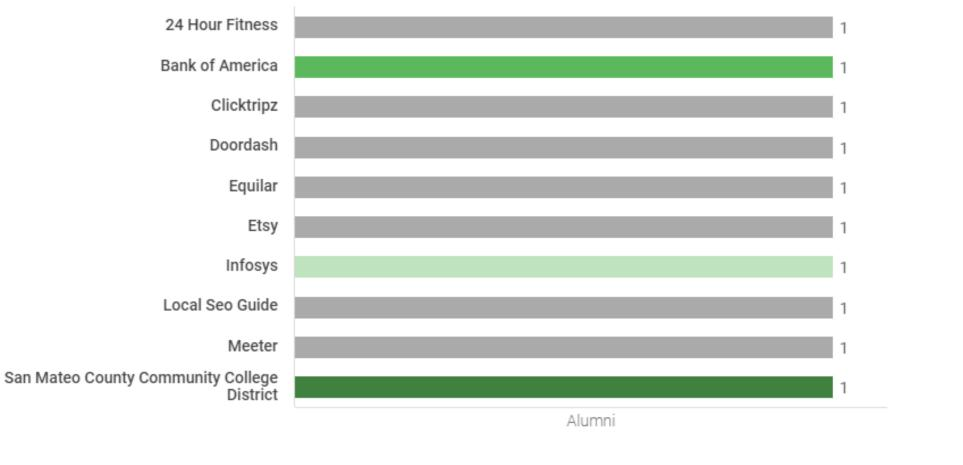


93% In-State 3% Out-of-State (US) 3% International

Currently displaying: 2-digit NAICS



Top Employers



 Educational Services (61)
Finance and Insurance (52)
Professional, Scientific, and Technical Services (54)
Others

Currently displaying: Burning Glass

This chart shows the occupation families that alumni were employed in at 1, 3, and 5 years after graduation.

30.8%	Information Technology	54.5%	Information Technology	53.8%
15.4%	Finance			
7.7%	Customer and Client Support			
7.7%	Design, Media, and Writing	9.1%	Finance	7.7%
7.7%	Education and Training			
30.8%	Other	36.4%	Other	38.5%
1 Year	out 3 Y	ears ou	t 5 Ye	ars out

Out of 40 alumni tracked, 38% pursued further education. These charts allow you to view the degree levels and programs pursued as well as which institutions alumni attended.

Degree Level



Program of Study

12 (80%) Computer and Information Sciences and Support Services (11)	3 (20%) Engineering (14)	

Institution

Institution	Number of Alumni
San Francisco State University	5 (33.3%)
California State University-East Bay	2 (13.3%)
University of San Francisco	2 (13.3%)
California State Polytechnic University-Pomona	1 (6.7%)
University of California-Berkeley	1 (6.7%)
University of California-Davis	1 (6.7%)
University of California-San Diego	1 (6.7%)
San Jose State University	1 (6.7%)
University of California-Merced	1 (6.7%)
Hack Reactor	1 (6.7%)

Alumni Analysis

There are 44 alumni represented

Active Selections

Institution Program of Study Degree Level Year of Graduation Canada College Computer Science (11.07) All 2015-2021



Percent reporting employment within a year of graduation.

Source: Burning Glass Analysis of Social Profiles

24%

Percent employed in their field of study within a year of graduation ①

Source: Burning Glass Analysis of Social Profiles

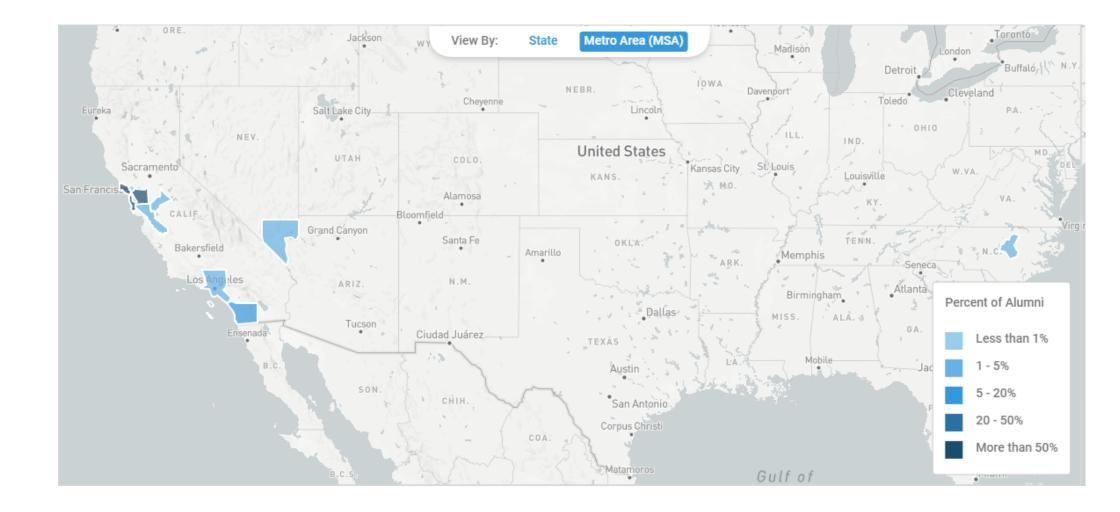
41%

Percent currently working in field of study

Source: Burning Glass Analysis of Social Profiles

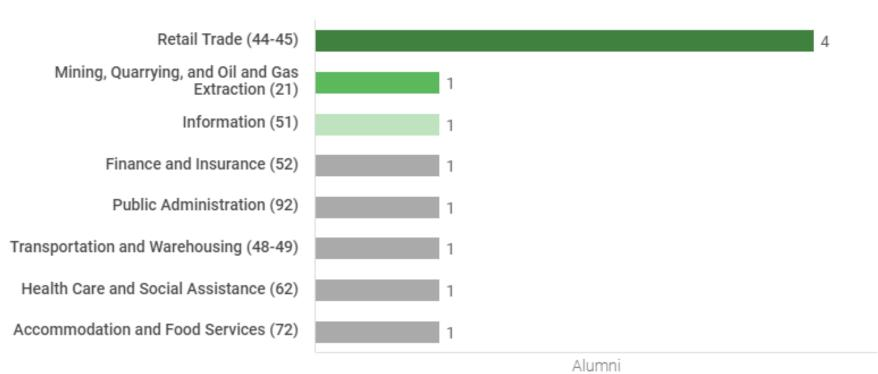
Top Current Occupations

	Currently displaying: Burning Glass, Occupation	
Alumni Current Occupation	Percent Of Alumni Working In Occupation	
Software Developer / Engineer 🦰	23.7%	
Computer Support Specialist 🦰	5.3%	
Cashier	5.3%	
Project Manager	5.3%	
Supply Chain / Logistics Manager	2.6%	
Data Scientist 🏴	2.6%	
Computer Systems Engineer / Architect 🏴	2.6%	
Restaurant / Food Service Manager	2.6%	
Laborer / Warehouse Worker	2.6%	
General Manager	2.6%	

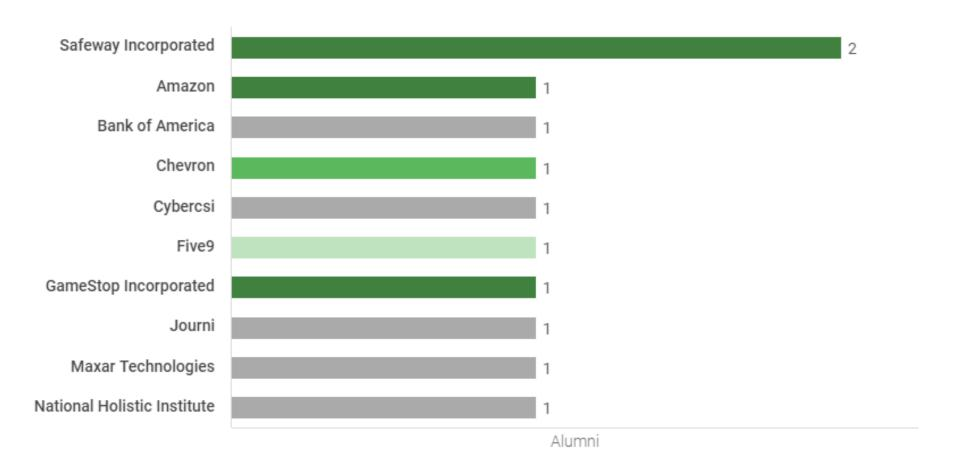


89% In-State 7% Out-of-State (US) 5% International

Currently displaying: 2-digit NAICS



Top Employers



Retail Trade (44-45) Mining, Quarrying, and Oil and Gas Extraction (21) Information (51)





Currently displaying: Burning Glass

This chart shows the occupation families that alumni were employed in at 1, 3, and 5 years after graduation.

		_		
25%	Information Technology	43.5%	Information Technology	31.3%
16.7%	Hospitality, Food, and Tourism		Sales	12.5%
		4.3%		
16.7%	Sales	13%	Business Management and Operations	31.3%
8.3%	Business Management and Operations		business Management and Operations	31.3%
8.3%	Education and Training	17.4%		
		4.3%	Education and Training	6.3%
25%	Other	17.4%	Other	18.8%
1 Year	out 3 Y	ears ou	t 5 Ye	ars out

Out of 44 alumni tracked, 52% pursued further education. These charts allow you to view the degree levels and programs pursued as well as which institutions alumni attended.

Degree Level



Program of Study

14 (60.9%) Computer and Information Sciences and Support Services (11)	4 (17.4%) Engineering (14)	1 (4.3%) Communication, Journalism, an

Institution

Institution	Number of Alumni
San Jose State University	5 (21.7%)
University of California-Davis	2 (8.7%)
University of California-San Diego	2 (8.7%)
University of California-Santa Cruz	2 (8.7%)
Azusa Pacific University	1 (4.3%)
California State University-East Bay	1 (4.3%)
San Francisco State University	1 (4.3%)
University of San Francisco	1 (4.3%)
University of the Cumberlands	1 (4.3%)
Lane Community College	1 (4.3%)