Alumni Analysis

There are 141 alumni represented

Active Selections

Institution Program of Study Degree Level Year of Graduation Canada College,College of San Mateo,Skyline College Accounting (52.0301) All 2015-2021



Percent reporting employment within a year of graduation.

Source: Burning Glass Analysis of Social Profiles

68%

Percent employed in their field of study within a year of graduation

Source: Burning Glass Analysis of Social Profiles

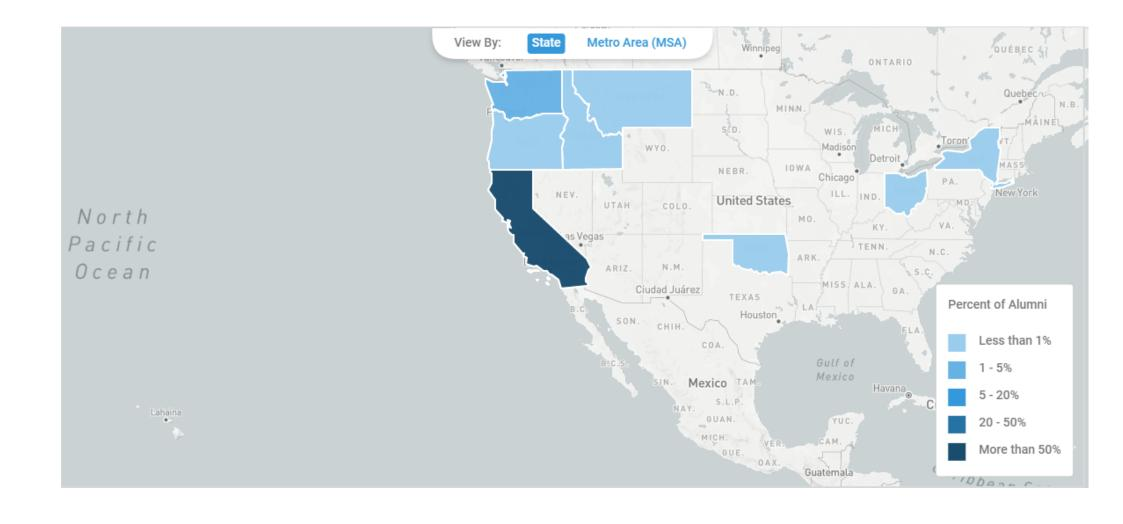
70%

Percent currently working in field of study

Source: Burning Glass Analysis of Social Profiles

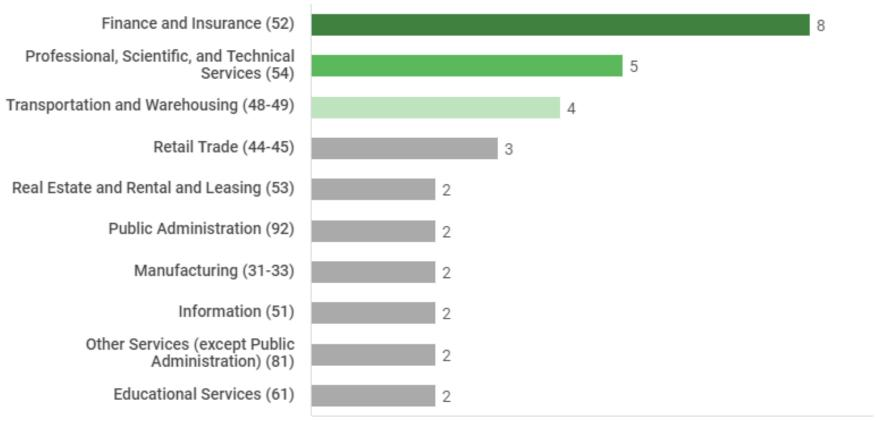
Top Current Occupations

	Currently displaying: Burning Glass, Occupation
Alumni Current Occupation	Percent Of Alumni Working In Occupation
Accountant 🦰	15.0%
Bookkeeper / Accounting Clerk 🏴	13.1%
Office / Administrative Assistant 🦰	2.8%
Software Developer / Engineer 🦰	1.9%
Intern/Trainee/Co-op	1.9%
Executive Assistant 🦰	1.9%
Financial Analyst 🦰	1.9%
Treasurer / Controller 🎮	1.9%
Real Estate Agent / Broker 🎮	1.9%
Medical Office / Practice Manager 🍋	1.9%



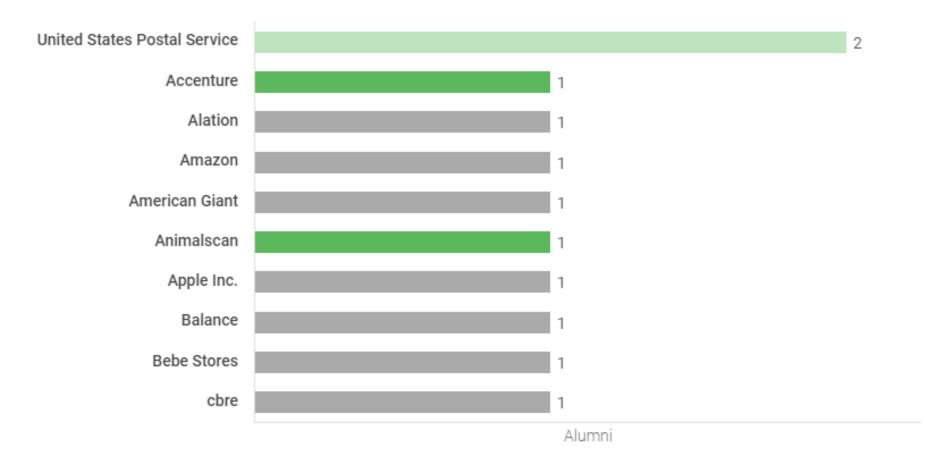
91% In-State 6% Out-of-State (US) 1% International

Currently displaying: 2-digit NAICS



Alumni

Top Employers



Finance and Insurance (52) Professional, Scientific, and Technical Services (54) Transportation and Warehousing (48-49)

Others

Currently displaying: Burning Glass

This chart shows the occupation families that alumni were employed in at 1, 3, and 5 years after graduation.

55.8%	Finance Business Management and Operations	62.3%	Finance	60.8%
7.7%	Dusiness Management and Operations	4.9%	Clerical and Administrative	5.9%
7.7%	Clerical and Administrative	4.9%	Sales	3.9%
7.7%	Sales	4.9%	Health Care including Nursing	3.9%
		1.6%		
5.8% 15.4%	Health Care including Nursing Other	21.3%	Other	25.5%
1 Year	out	3 Years out	5 Ye	ars out

Out of 141 alumni tracked, 33% pursued further education. These charts allow you to view the degree levels and programs pursued as well as which institutions alumni attended.

Degree Level



Program of Study

35 (74.5%) Business, Management, Marketing, and Related Support Services (52)	2 (4.3%) Visual and Performing	4 (8.5%) Other

Institution

Institution	Number of Alumni
San Francisco State University	14 (29.8%)
University of California-Santa Barbara	4 (8.5%)
Menlo College	3 (6.4%)
San Jose State University	3 (6.4%)
California State University-East Bay	2 (4.3%)
Columbia College	2 (4.3%)
Notre Dame de Namur University	2 (4.3%)
Arizona State University-Tempe	1 (2.1%)
American River College	1 (2.1%)
California State University-Long Beach	1 (2.1%)

Alumni Analysis

There are 79 alumni represented

Active Selections

Institution Program of Study Degree Level Year of Graduation

College of San Mateo Accounting (52.0301) All 2015-2021



Percent reporting employment within a year of graduation.

Source: Burning Glass Analysis of Social Profiles

66%

Percent employed in their field of study within a year of graduation ①

Source: Burning Glass Analysis of Social Profiles

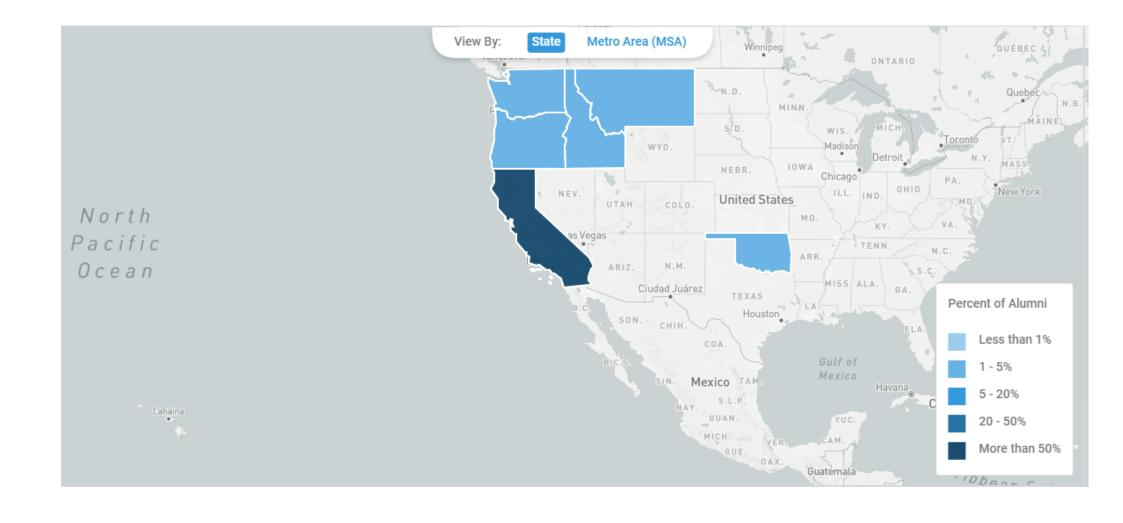


Percent currently working in field of study

Source: Burning Glass Analysis of Social Profiles

Top Current Occupations

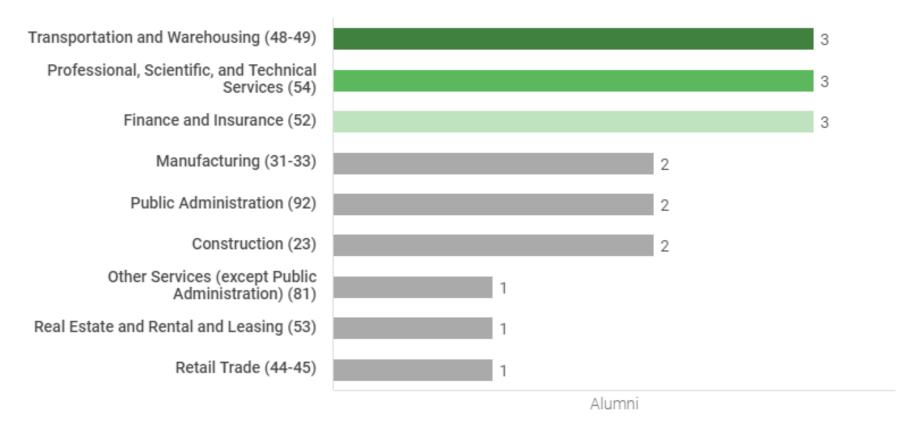
	Currently displaying: Burning Glass, Occupation
Alumni Current Occupation	Percent Of Alumni Working In Occupation
Bookkeeper / Accounting Clerk 🎮	13.0%
Accountant 📁	11.1%
Office / Administrative Assistant 📁	3.7%
Tax Analyst / Specialist 🍋	3.7%
Software Developer / Engineer 🎮	1.9%
Music Teacher 🎮	1.9%
Intern/Trainee/Co-op	1.9%
Medical Records Clerk / Technician 🎮	1.9%
Chief Executive Officer 🎮	1.9%
Accounts Payable / Receivable Manager 🏴	1.9%



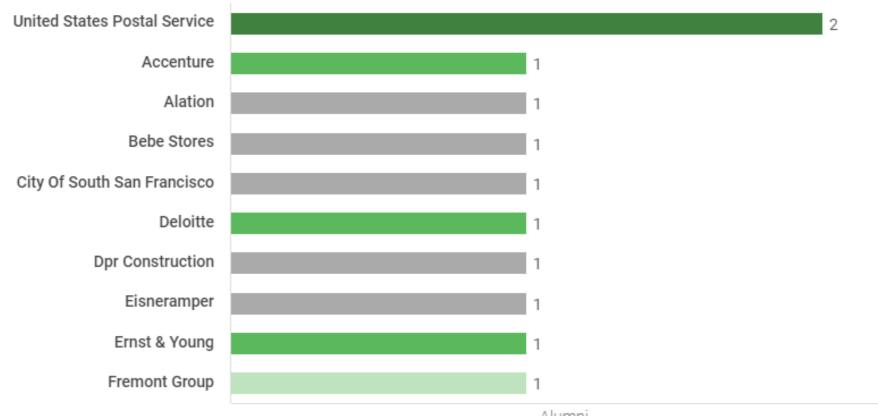
90% In-State

9% Out-of-State (US) 1% International

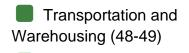
Currently displaying: 2-digit NAICS

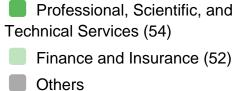


Top Employers



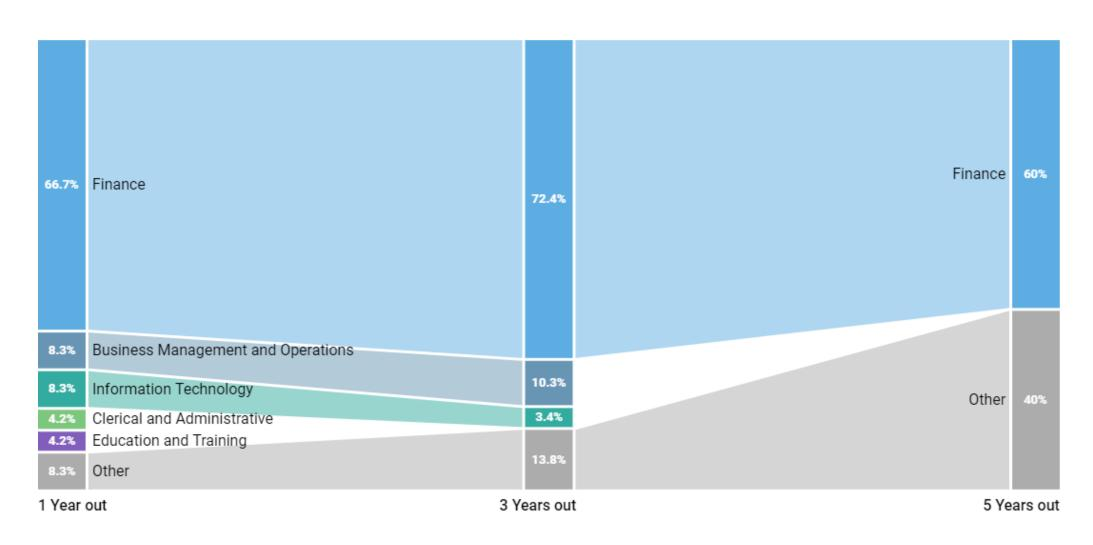
Alumni





Currently displaying: Burning Glass

This chart shows the occupation families that alumni were employed in at 1, 3, and 5 years after graduation.



Out of 79 alumni tracked, 37% pursued further education. These charts allow you to view the degree levels and programs pursued as well as which institutions alumni attended.

Degree Level



Program of Study

20 (69%) Business, Management, Marketing, and Related Support Services (52)	2 (6.9%) Visual and Performing Arts	1 (3.4%) Mathematics and Sta	1 (3.4%) Social Sciences (

Institution

Institution	Number of Alumni
San Francisco State University	7 (24.1%)
University of California-Santa Barbara	4 (13.8%)
Columbia College	2 (6.9%)
Menlo College	2 (6.9%)
San Jose State University	2 (6.9%)
American River College	1 (3.4%)
California State University-East Bay	1 (3.4%)
California State University-Long Beach	1 (3.4%)
University of California-Berkeley	1 (3.4%)
University of San Francisco	1 (3.4%)

Alumni Analysis

There are 42 alumni represented

Active Selections

Institution Program of Study Degree Level Year of Graduation Skyline College Accounting (52.0301) All 2015-2021



Percent reporting employment within a year of graduation.

Source: Burning Glass Analysis of Social Profiles

78%

Percent employed in their field of study within a year of graduation ①

Source: Burning Glass Analysis of Social Profiles

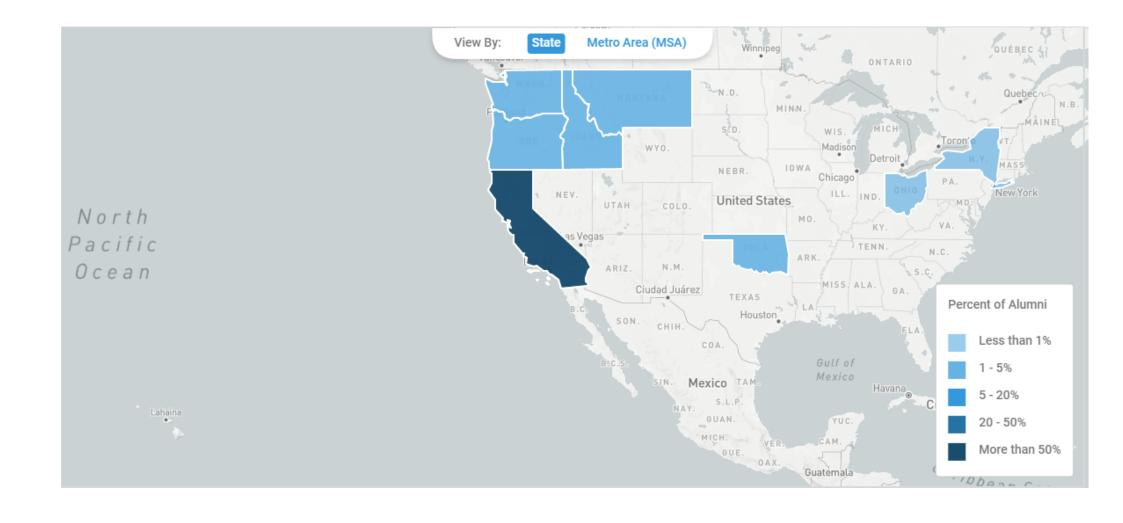
67%

Percent currently working in field of study

Source: Burning Glass Analysis of Social Profiles

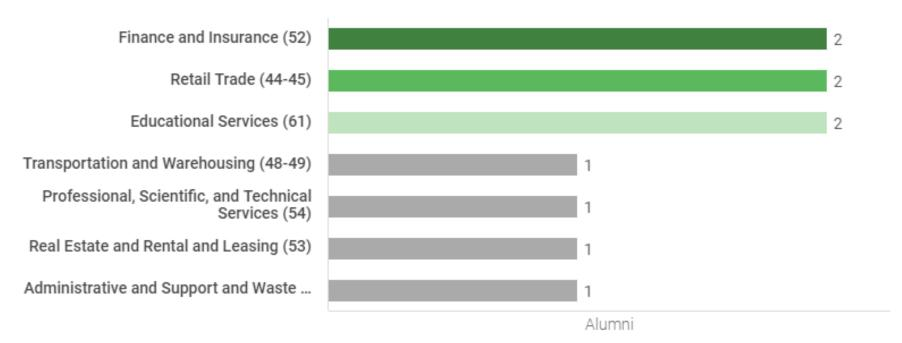
Top Current Occupations

	Currently displaying: Burning Glass, Occupation
Alumni Current Occupation	Percent Of Alumni Working In Occupation
Accountant 🦰	20.6%
Bookkeeper / Accounting Clerk 🎮	14.7%
Billing Clerk / Specialist 🎮	5.9%
Sales Representative 🎮	2.9%
Office / Administrative Assistant 🎮	2.9%
Intern/Trainee/Co-op	2.9%
Executive Assistant 📁	2.9%
Compensation / Benefits Analyst 🎮	2.9%
Marketing Specialist 🎮	2.9%
Financial Analyst 🎮	2.9%

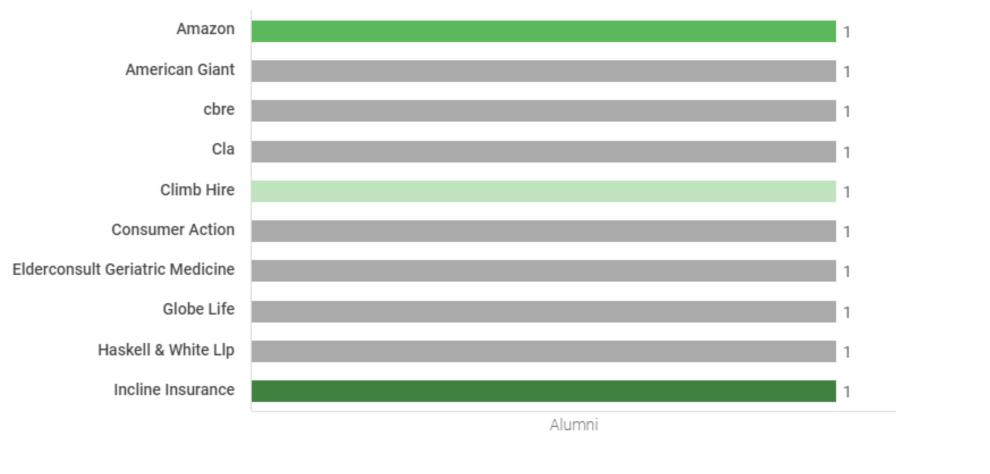


93% In-State 5% Out-of-State (US) 0% International

Currently displaying: 2-digit NAICS



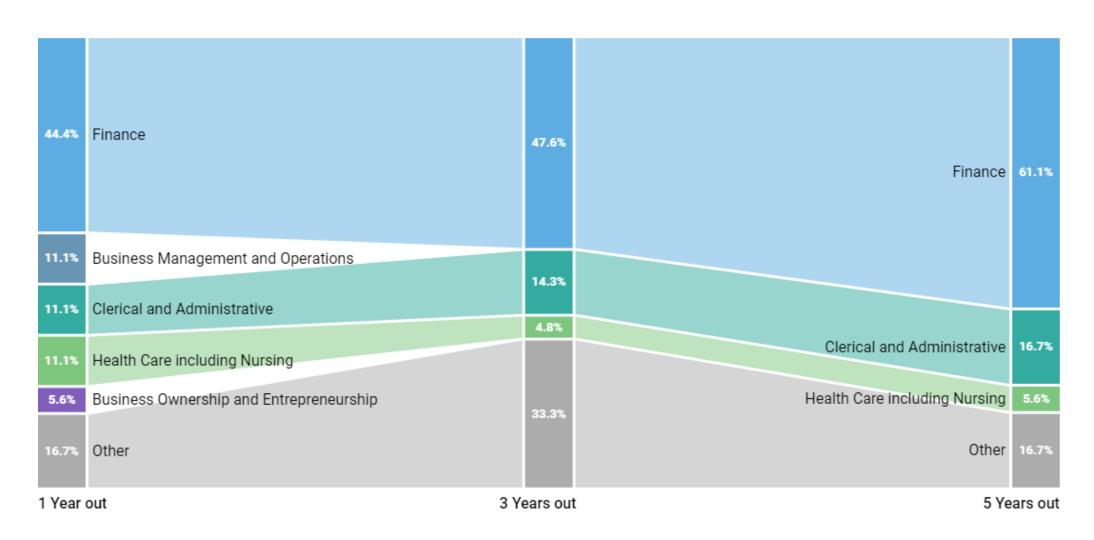
Top Employers



Finance and Insurance (52)
Retail Trade (44-45)
Educational Services (61)
Others

Currently displaying: Burning Glass

This chart shows the occupation families that alumni were employed in at 1, 3, and 5 years after graduation.



Out of 41 alumni tracked, 37% pursued further education. These charts allow you to view the degree levels and programs pursued as well as which institutions alumni attended.

Degree Level



Program of Study



Institution

Institution	Number of Alumni
San Francisco State University	7 (46.7%)
Notre Dame de Namur University	2 (13.3%)
California State University-East Bay	1 (6.7%)
Samuel Merritt University	1 (6.7%)
San Jose State University	1 (6.7%)
College of San Mateo	1 (6.7%)
Skyline College	1 (6.7%)
DeVry University-Illinois	1 (6.7%)

Alumni Analysis

There are 21 alumni represented

Active Selections

Institution Program of Study Degree Level Year of Graduation Canada College Accounting (52.0301) All 2015-2021



Percent reporting employment within a year of graduation.

Source: Burning Glass Analysis of Social Profiles

60%

Percent employed in their field of study within a year of graduation ①

Source: Burning Glass Analysis of Social Profiles

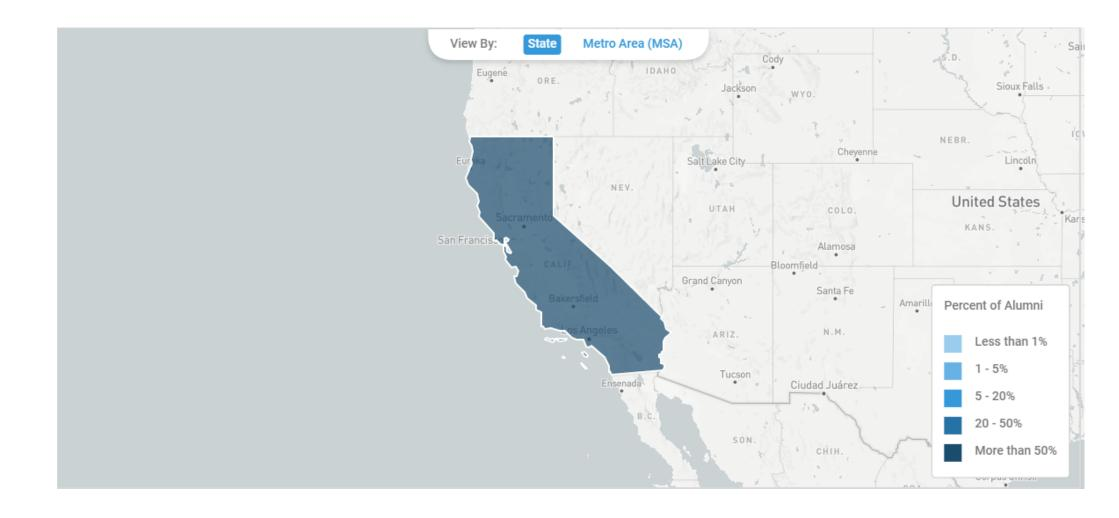
67%

Percent currently working in field of study

Source: Burning Glass Analysis of Social Profiles

Top Current Occupations

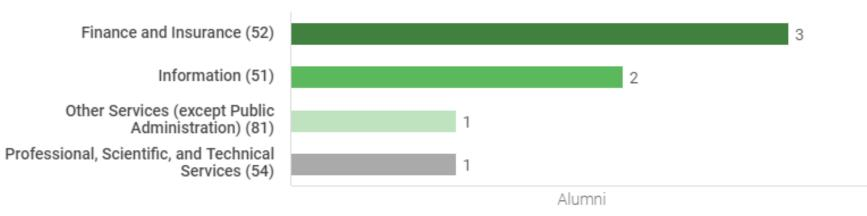
	Currently displaying: Burning Glass, Occupation
Alumni Current Occupation	Percent Of Alumni Working In Occupation
Accountant 🦰	15.0%
Bookkeeper / Accounting Clerk 🦰	10.0%
Software Developer / Engineer 🦰	5.0%
Restaurant / Food Service Manager 🦰	5.0%
Executive Assistant 🦰	5.0%
General Manager 🎮	5.0%
Treasurer / Controller 🎮	5.0%
Real Estate Agent / Broker 🎮	5.0%
Medical Office / Practice Manager 🦰	5.0%
Retail Sales Associate 🎮	5.0%





0% Out-of-State (US) 5% International

Currently displaying: 2-digit NAICS



Top Employers

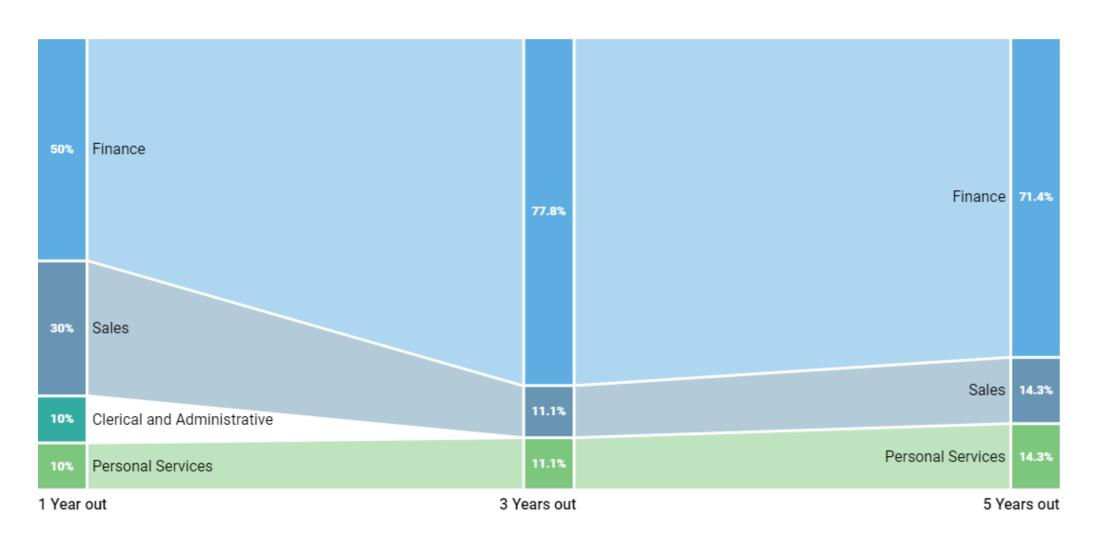


Alumni

 Finance and Insurance (52)
 Information (51)
 Other Services (except Public Administration) (81)
 Others

Currently displaying: Burning Glass

This chart shows the occupation families that alumni were employed in at 1, 3, and 5 years after graduation.



Out of 21 alumni tracked, 14% pursued further education. These charts allow you to view the degree levels and programs pursued as well as which institutions alumni attended.

Degree Level



Program of Study

2 (66.7%) Business, Management, Marketing, and Related Support Services (52)

Institution

Institution	Number of Alumni
Arizona State University-Tempe	1 (33.3%)
Menlo College	1 (33.3%)